



EU Stage IV Engine

## **CRAWLER DOZER**



ENGINE POWER 126 kW / 169 HP @ 2.200 rpm **OPERATING WEIGHT** D61EX-24: 18.520 kg D61PX-24: 19.460 kg **BLADE CAPACITY** D61EX-24: 3,4 m<sup>3</sup> D61PX-24: 3,8 m<sup>3</sup>

## Walk-Around



ENGINE POWER 126 kW / 169 HP @ 2.200 rpm

#### **OPERATING WEIGHT**

D61EX-24: 18.520 kg D61PX-24: 19.460 kg

#### **BLADE CAPACITY**

D61EX-24: 3,4 m<sup>3</sup> D61PX-24: 3,8 m<sup>3</sup>



## **INCREASED PRODUCTIVITY & OUTSTANDING FUEL ECONOMY**

## **Powerful and Environmentally Friendly**

- EU Stage IV engine
- Highly efficient hydrostatic drive line (HST)
- Adjustable idle shutdown

## **Optimised Work Equipment**

- Straight Power Angle Tilt blade with adjustable pitch
- Multishank parallelogram ripper (EX)

## First-Class Operator Comfort

- Unique super-slant nose design
- Quiet and comfortable cab
- Fully adjustable air-suspended seat

## State-of-the-Art Controls

- Palm Command Control System joysticks (PCCS)
- HST with automatic speed changes
- Large TFT colour multi-monitor

## Tough and Reliable

- Low-drive "PLUS" undercarriage
- Sturdy, rugged design
- Self-adjusting idler support
- Rear-mount radiator with swing-up hydraulic fan

## **KOMTRAX<sup>TM</sup>**

- Komatsu Wireless Monitoring System
- 3G mobile communications
- Integrated communication antenna
- Increased operational data and fuel savings



Complimentary maintenance program for customers

## **Powerful and Environmentally Friendly**



## Highly efficient hydrostatic drive line

The hydrostatic drive line is a key factor in the performance of the D61-24 dozer. It supplies high drawbar pull when needed and a highly fuel efficient drive line for grading and precision work. With a choice between two operating modes, the operator can select either "quickshift" or "variable speed" to match a complete range of applications in the most economic and easy way.

### Hydrostatic transmission (HST) control system

The unique, Komatsu-designed hydrostatic transmission controller monitors the engine output and working equipment or travel load. It controls the HST pumps and motors displacement to deliver optimum speed and drawbar pull. In addition, the controller provides ample power to both tracks when turning, enabling counter rotation at very low speeds and making the D61-24 extremely manoeuvrable.

# Efficient hydrostatic engine cooling fan

The cooling fan always runs at the lowest convenient speed. Rotation and velocity are electronically adjusted based on the temperature of the engine coolant and hydraulic oil. This reduces fuel consumption and operating noise levels, and requires less horsepower than a belt-driven fan. For extra efficiency, the fan also has a large air outlet surface.

## **D61EX/PX-**24



SCR

**KDPF** 

The Komatsu EU Stage IV engine is productive, dependable and efficient. With ultra-low emissions, it provides a lesser environmental impact and a superior performance to help reduce operating costs and lets the operator work in complete peace of mind.

### Heavy-duty aftertreatment

The aftertreatment system combines a Komatsu Diesel Particulate Filter (KDPF) and Selective Catalytic Reduction (SCR). The SCR system injects the correct amount of AdBlue® at the proper rate to break down NOx into water (H<sub>2</sub>O) and nontoxic nitrogen gas (N2). NOx emissions are reduced by 80% vs. EU Stage IIIB engines.

AdBlue® mixing tube

Clean exhaust 00

Ammonia oxidation catalyst

Selective reduction catalyst for NOx

#### Exhaust Gas Recirculation (EGR)

Cooled EGR is a technology well-proven in current Komatsu engines. The increased capacity of the EGR cooler now ensures very low NOx emissions and a better engine performance.

**KVGT** 

**Cooled EGR** 

#### High-Pressure Common Rail (HPCR)

To achieve complete fuel burn and lower exhaust emissions, the heavy-duty High-Pressure Common Rail fuel injection system is computer controlled to deliver a precise quantity of pressurised fuel into the redesigned engine combustion chamber by multiple injections.

#### Komatsu Closed Crankcase Ventilation (KCCV)

Crankcase emissions (blow-by gas) are passed through a CCV filter. The oil mist trapped in the filter is returned back to the crankcase while the filtered gas is returned to the air intake.

#### Komatsu Variable Geometry Turbo (KVGT)

The KVGT provides optimal airflow to the engine combustion chamber under all speed and load conditions. Exhaust gas is cleaner, fuel economy is improved while machine power and performance are maintained.



Fuel consumption history

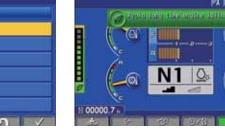


011

KDPF



Adjustable idle shutdown automatically turns off the engine after it idles for a set period of time



Eco-gauge, Eco guidance and fuel consumption gauge

## **Optimised Work Equipment**

## Komatsu blades

For increased blade performance and better machine balance, Komatsu uses a box blade design, with the highest resistance for a light weight blade. Special Komatsu highly wear resistant steel is used for the front and sides of the blade to increase durability. The deep curved design of the blade makes it easy to handle a wide range of materials, with good penetration and a large capacity, optimising high dozing performance with excellent fuel efficiency.

### Komatsu rippers

Komatsu rippers were designed to combine the highest productivity with a long lifetime. The shank is fitted with special wear parts that increase longevity, and offer the best penetration in various types of materials.

# Multishank parallelogram ripper (option)

The multishank parallelogram ripper has 3 ripper shanks as standard, but can be easily converted to a single or two-shank ripper, depending on job conditions. The strong parallelogram design offers straight shank movement, adapted for tough applications.

## Straight Power Angle Tilt blade with adjustable pitch

The straight Power Angle Tilt blade (PAT), offers a wide range of working modes. The large diameter centreball design offers a strong and durable solution for the blade attachment to the Inpat frame reducing maintenance costs. A fold-up INPAT version of the blade for the PX machines guarantees a transport width of 3 metres and easy transportation between jobsites.



HOMAT'SU





## **First-Class Comfort**

### Quiet and comfortable cab

Operator comfort is essential for safe and productive work. The cab on the D61-24 is quiet and comfortable, an ideal environment to concentrate on the job. Its hexagonal design and large tinted glass windows offer excellent panoramic visibility. The high capacity climate control system pressurises the cab to keep dust out. A high quality sound-absorbent lining covers the interior to minimise noise levels for the operator.

#### The best view

A super slant nose gives the D61-24 the best visibility of any dozers on the market. This unique feature dramatically increases efficiency and jobsite safety, with operators now always having full view of both the blade and the ripper and of objects close to them. The new cab-forward design, with integrated ROPS/FOPS and large glass windows, provides more room and places the operator closer to the blade, further improving visibility and comfort.

## Fully-adjustable, heated air suspension seat

The driver's seat and console are amongst the most important components of the driver's equipment. The comfortable, heavy-duty, air suspension seat, complete with headrest, gives the operator a secure and comfortable work environment.



## **D61EX/PX-**24

## State-of-the-Art Controls



## Large TFT colour multi monitor

A large user-friendly colour monitor enables safe, accurate and smooth work. It provides on-hand data to continuously improve productivity and fuel consumption. Multilingual and with all essential information available at a glance, it features simple and easy to operate switches and multifunction keys that provide the operator with fingertip access to a wide range of functions and operating information.

## Automatic speed change

Komatsu HST controller always changes the travel speed automatically, depending on load or ground conditions, and efficient operations are facilitated – with no shift shocks. The dozer can work at the optimal speed and drawbar pull point, increasing productivity and fuel efficiency.

### Easy operation control

The ergonomic Palm Command Control System (PCCS) provides efficient and comfortable steering of the machine, and the blade control joystick utilizes Proportional Pressure Control (PPC) for precise operations, excellent and easy grading jobs and improved productivity.

## Selectable working modes

Working mode can be set to either "Power" for maximum power or to "Economy" for energy saving operations. Combined with a choice between automatic or manual working mode, this lets the operator select the optimum machine power configuration for the work at hand.



Palm Command Control System (PCCS)



Combined decelerator/brake pedal



Fully integrated rear-view camera system

## **Information & Communication Technology**



### Lower operating costs

Komatsu ICT contributes to the reduction of operating costs by assisting to comfortably and efficiently manage operations. It raises the level of customer satisfaction and the competitive edge of our products.

### Widescreen monitor

Conveniently customisable and with a choice of 26 languages, the widescreen monitor with simple switches and multifunction keys gives fingertip access to a large range of functions and operating info. An AdBlue® level gauge is now incorporated into the default main screen.

## An evolutionary interface

Helpful information is now easier than ever to find and understand with the upgraded monitor interface. The main screen can be simply optimised to the operator's preference by just pressing one button.

| Average Fairl - Conception 23. 0 . 1<br>Actual Verking Hours 0. 1 | Ave first Conception (Action) Working)<br>Fort Conception | 1 | 23.0 | U. |
|---|---|---|------|----|
| Average Facts Consumption 23.0 J                                  |   | 1 |      |    |
|   | Average Fairl - Kenningt (on                              | Î | 23.0 |    |

Quick view on the operation logs



All information at a glance

| 0pt | erator ID Input    |  |
|-----|--------------------|--|
|     |                    |  |
|     | logost-operator 10 |  |
|     |                    |  |
|     |                    |  |

Operator identification function

## **KOMTRAX<sup>TM</sup>**

## The way to higher productivity

KOMTRAX<sup>™</sup> uses the latest wireless monitoring technology. Compatible on PC, smartphone or tablet, it delivers insightful and cost saving information about your fleet and equipment, and offers a wealth of information to facilitate peak machine performance. By creating a tightly integrated web of support it allows proactive and preventive maintenance and helps to efficiently run a business.



## Knowledge

You get quick answers to basic and critical questions about your machines – what they're doing, when

> they did it, where they're located, how they can be used more efficiently and

when they need to be serviced. Performance data is relayed by wireless communication technology (Satellite, GPRS or 3G depending on model) from the machine to a computer and to the local Komatsu distributor – who's readily available for expert analysis and feedback.

#### Power

The detailed information that KOMTRAX<sup>™</sup> puts at your fingertips 24 hours a day, 7 days a week gives the power to make better daily and long-term strategic decisions – at no extra cost. Problems can be anticipated, maintenance schedules customised, downtime minimised and machines kept where they belong: working on the jobsite.

## Convenience

KOMTRAX<sup>™</sup> enables convenient fleet management on the web, wherever you are. Data is analysed and packaged specifically for effortless and intuitive viewing in maps, lists, graphs and charts. You can foresee eventual maintenance issues and required spare parts, and troubleshoot a problem before Komatsu technicians arrive on site.



## **Easy Maintenance**



### Reversible swing-up fan

The D61-24 includes a swing-up fan with a gas strut-assisted lift locking system to provide easy access to the radiator, oil cooler, and charge air cooler. The operator can switch the hydraulic fan to "cleaning" mode so that it rotates in reverse at full speed to clean the radiators, reducing maintenance costs and improving fuel efficiency.



### Simple and convenient service

Well located service doors allow convenient and safer ground access to daily service points. With the radiator located at the rear of the machine, engine fuel and oil filters can be easily accessed from the front of the engine compartment. Remote grease points facilitate lubrication of the C-frame pivots and angle cylinder bearing.

### Modular power train

All the power train components are enclosed in a sealed module. This eliminates oil spills during mounting and dismounting, and prevents dust and dirt polluting individual components. Servicing is much cleaner, smoother and easier.



### Self-diagnostic monitor

The multifunction monitor panel displays the running time, engine revs, fuel level and water coolant temperature in real time. It also provides the operator with maintenance and service information, if oil filters need replacing or any abnormality occurs. In addition, it supplies Komatsu mechanics with detailed information, with no need for external service tools.

### AdBlue® tank

The AdBlue® tank is easily accessible on the left hand side of the machine.

### Komatsu CARE™

Komatsu CARE™ is a complimentary maintenance program that comes as standard with



your new Komatsu machine. For the first 3 years or 2.000 hours it covers factory-scheduled maintenance, performed by Komatsu-trained technicians with Komatsu Genuine parts. It also offers up to a maximum of 2 complimentary Komatsu Diesel Particulate Filter (KDPF) exchange units and a warranty for 5 years or 9.000 hours for the KDPF and Selective Catalytic Reduction (SCR) unit.

## **D61EX/PX-**24

## **Tough and Reliable**

### Low-drive "PLUS" undercarriage

Komatsu's low-drive Parallel Link Undercarriage System (PLUS) is extraordinarily tough, with excellent grading performance and stability. It features PLUS link assemblies, a highly reliable floating bushing concept, substantial track link height, superior oil seals and track guards that maximise undercarriage durability. For easier servicing, the equaliser bar's centre pin is remotely greased. The segmented sprockets are notched to considerably improve the evacuation of mud and further increase the PLUS undercarriage lifetime.

## EX undercarriage

The EX undercarriage has been specially designed for working on hard ground. The small to mediumwidth shoes and PLUS link assembly ensure a large contact area between the machine and the ground for maximum stability, grading performance and undercarriage lifetime.

## PX undercarriage

The PX undercarriage is ideal for working on soft surfaces. The wide shoes and PLUS link assembly ensure a large contact area between the machine and the ground for maximum stability, grading performance and undercarriage lifetime.





## Self-adjusting idler support

The self-adjusting idler support provides constant and even tension on idler guide plates. It reduces noise levels and vibrations and increases undercarriage life.



#### Modular design

D61-24 was designed and manufactured to have low maintenance costs and a long lifetime. This was achieved mainly by reducing component complexity and with a strong modular design.

## **Specifications**

#### ENGINE

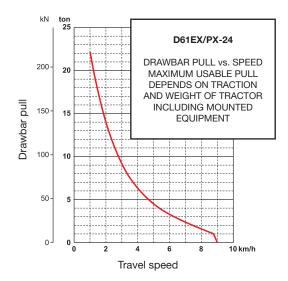
| EITGINE                     |                                   |
|-----------------------------|-----------------------------------|
| Model                       | Komatsu SAA6D107E-3               |
| Туре                        | Common rail direct injection,     |
|                             | water-cooled, emissionised,       |
|                             | turbocharged, after-cooled diesel |
| Engine power                |                                   |
| at rated engine speed       | 2.200 rpm                         |
| ISO 14396                   | 126 kW/169 HP                     |
| ISO 9249 (net engine power) | 125 kW/168 HP                     |
| No. of cylinders            | 6                                 |
| Bore × stroke               | 107 mm × 124 mm                   |
| Displacement                | 6,69 I                            |
| Fan drive type              | Hydraulic, reversible             |
| Lubrication system          |                                   |
| Method                      | Gear pump, force lubrication      |
| Filter                      | Full flow                         |
|                             |                                   |

#### HYDROSTATIC TRANSMISSION

Dual-path, hydrostatic transmission provides infinite speed changes up to 9,0 km/h. The variable capacity travel motors allow the operator to select the optimum speed to match specific jobs. Travel control lock lever and neutral switch.

#### MAX. TRAVEL SPEEDS (EX/PX)

| Quick shift mode    | Forward      | Reverse      |
|---------------------|--------------|--------------|
| 1st                 | 0 - 3,4 km/h | 0 - 4,1 km/h |
| 2nd                 | 0 - 5,6 km/h | 0 - 6,5 km/h |
| 3rd                 | 0 - 9,0 km/h | 0 - 9,0 km/h |
| Variable speed mode | Forward      | Reverse      |
|                     | 0 - 9,0 km/h | 0 - 9,0 km/h |
|                     |              |              |



#### SERVICE REFILL CAPACITIES

| Fuel tank               | 372  |
|-------------------------|------|
| Radiator                | 45 I |
| Engine oil              | 27   |
| Hydraulic tank          | 101  |
| Final drive (each side) | 8,1  |
| AdBlue® tank            | 20   |
|                         |      |

#### STEERING SYSTEM

| Туре   | Hydrostatic Steering System (HSS) |
|--|-----------------------------------|
| Steering control   | PCCS-lever                        |
| Minimum turning radius (counter-rotation) as measured by track marks on ground |                                   |
| D61EX-24   | 2,1 m                             |
| D61PX-24   | 2,3 m                             |

#### UNDERCARRIAGE

| enpenerminne                    |   |
|---------------------------------|---|
| Suspension                      | Oscillating equaliser bar and pivot shaft         |
| Track roller frame              | Monocoque, large section,<br>durable construction |
| Tracks                          | PLUS link assembly                                |
| Track tension                   | Combined spring and hydraulic unit                |
| Number of shoes (each side)     | 46  |
| Grouser height (single grouser) | 58 mm   |
| Track rollers (each side)       | 8   |
| Carrier rollers (each side)     | 2   |
| Shoe width (standard)           |   |
| D61EX-24                        | 600 mm  |
| D61PX-24                        | 860 mm  |
| Ground contact area             |   |
| D61EX-24                        | 37.980 cm <sup>2</sup>                            |
| D61PX-24                        | 54.440 cm <sup>2</sup>                            |
| Ground pressure                 |   |
| D61EX-24                        | 0,47 kg/cm <sup>2</sup>                           |
| D61PX-24                        | 0,34 kg/cm <sup>2</sup>                           |
|                                 |   |

#### **OPERATING WEIGHT (APPR.)**

| Including PAT blade, steel cab, operator, rated capacity lubricant, coolant, and full fuel tank. | y of      |
|--|-----------|
| D61EX-24   | 18.520 kg |
| D61PX-24   | 19.460 kg |
|  |           |

#### ENVIRONMENT

| Engine emissions           | Fully complies with EU Stage IV<br>exhaust emission regulations      |
|----------------------------|--|
| Noise levels               |  |
| LwA external               | 107 dB(A) (2000/14/EC Stage II)                                      |
| LpA operator ear           | 78 dB(A) (ISO 6396 dynamic test)                                     |
| Vibration levels (EN 12096 | 5:1997)*   |
| Hand/arm (EX)              | $\leq$ 2,5 m/s <sup>2</sup> (uncertainty K = 1,10 m/s <sup>2</sup> ) |
| Hand/arm (PX)              | $\leq$ 2,5 m/s <sup>2</sup> (uncertainty K = 0,79 m/s <sup>2</sup> ) |
| Body (EX)                  | $\leq$ 0,5 m/s <sup>2</sup> (uncertainty K = 0,24 m/s <sup>2</sup> ) |
| Body (PX)                  | $\leq$ 0,5 m/s <sup>2</sup> (uncertainty K = 0,19 m/s <sup>2</sup> ) |
|                            |  |

\* For the purpose of risk assessment under directive 2002/44/EC, please refer to ISO/TR 25398:2006.

#### FINAL DRIVE

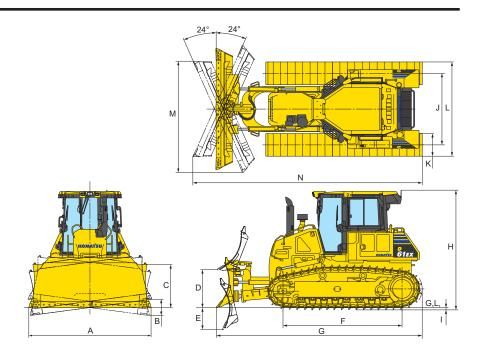
| Туре     | Spur and planetary gear,<br>double-reduction                 |
|----------|--|
| Sprocket | Segmented sprocket teeth are<br>bolt-on for easy replacement |

\_

#### DIMENSIONS

|                          | D61EX-24 | D61PX-24 |
|--------------------------|----------|----------|
| А                        | 3.250 mm | 3.860 mm |
| В                        | 435 mm   | 515 mm   |
| С                        | 1.195 mm | 1.155 mm |
| D                        | 1.025 mm | 1.025 mm |
| E                        | 580 mm   | 580 mm   |
| F                        | 3.165 mm | 3.165 mm |
| G                        | 5.480 mm | 5.480 mm |
| н                        | 3.180 mm | 3.180 mm |
| I                        | 58 mm    | 58 mm    |
| J                        | 1.900 mm | 2.130 mm |
| К                        | 600 mm   | 860 mm   |
| L                        | 2.500 mm | 2.990 mm |
| М                        | 2.980 mm | 3.530 mm |
| Ν                        | 6.100 mm | 6.220 mm |
| Ground algorange: 200 mm |          |          |

Ground clearance: 390 mm



#### HYDRAULIC SYSTEM

| CLSS (closed-centre load<br>sensing system)   |  |  |
|---|--|--|
| I beside the hydraulic tank.                  |  |  |
| 171 l/min                                     |  |  |
| 280 kg/cm <sup>2</sup>                        |  |  |
|   |  |  |
| Raise, hold, lower, and float                 |  |  |
| Right, hold, and left                         |  |  |
| Additional control valve positions for ripper |  |  |
| Raise, hold, and lower                        |  |  |
| Double-acting, piston                         |  |  |
|   |  |  |
| 2 × 100 mm                                    |  |  |
| 1 × 120 mm                                    |  |  |
| 2 × 110 mm                                    |  |  |
|   |  |  |

#### **MULTISHANK RIPPER (EX)**

| Туре                                      | Hydraulically controlled<br>parallelogram ripper |
|---|--|
| No. of shanks                             | 3  |
| Weight (including hydraulic control unit) | 1.780 kg   |
| Beam length                               | 2.170 mm   |
| Maximum lift above ground                 | 560 mm   |
| Maximum digging depth                     | 665 mm   |

#### DOZER EQUIPMENT

|   | Overall length with dozer | Blade<br>width × height                        | Maximum lift<br>above ground | Maximum drop<br>below ground | Maximum tilt<br>adjustment | Additional weight |
|---|---------------------------|--|------------------------------|------------------------------|----------------------------|-------------------|
| 3,4 m <sup>3</sup> PAT blade (EX)               | 5.480 mm                  | 3.250 mm × 1.195 mm                            | 1.025 mm                     | 580 mm                       | 435 mm                     | 0 kg              |
| 3,8 m <sup>3</sup> PAT blade (std. PX, opt. EX) | 5.480 mm                  | 3.860 mm × 1.155 mm                            | 1.025 mm                     | 580 mm                       | 515 mm                     | 0 kg              |
| 3,8 m <sup>3</sup> foldable PAT blade (PX)*     | 5.480 mm                  | 3.860 mm × 1.155 mm<br>Folding width: 2.960 mm | 1.025 mm                     | 580 mm                       | 515 mm                     | + 260 kg          |

Blade capacities are based on the SAE recommended practice J1265.

\* Applicable only to light duty jobs.

## **Standard and Optional Equipment**

#### ENGINE AND RELATED PARTS

| Komatsu SAA6D107E-3 turbocharged common rail direct injection diesel engine | • |
|---|---|
| EU Stage IV compliant   | ٠ |
| Alternator 24 V/90 A  | • |
| Starter motor 5,5 kW/24 V   | ٠ |
| Batteries 170 Ah/2 × 12 V   | ٠ |
| Cooling fan, hydrostatic driven with reversing function                     | • |
| Fuel tank inlet strainer  | ٠ |
| Fuel pre-filter (10 micron) and fuel filter (2 micron)                      | ٠ |
| Exhaust pipe with elbow   | ٠ |
| Intake pipe with rain cap   | ٠ |
| Intake pipe with air pre-cleaner  | 0 |
|   |   |

| TRANSMISSION AND BRAKES            |   |
|------------------------------------|---|
| Electronically controlled HST      | ٠ |
| Palm lever steering control (PCCS) | ٠ |
| Quick shift selection system       | • |
| Variable speed mode                | ٠ |
| Reverse speed presets              | • |
| Combined decelerator/brake pedal   | • |

#### UNDERCARRIAGE

| Komatsu PLUS link assembly                                  | • |
|---|---|
| Single grouser heavy-duty shoes<br>(EX: 600 mm; PX: 860 mm) | • |
| Segmented sprockets   | ٠ |
| Idler cushions  | • |
| Track roller guard, centre and end section                  | • |
| Full length track roller guard                              | 0 |

#### HYDRAULIC SYSTEM

| Hydraulics for dozing blades | ٠ |
|------------------------------|---|
| Mono lever blade control     | • |
| Hydraulics for ripper        | ٠ |

#### SERVICE AND MAINTENANCE

| Dry type air cleaner, double element with dust indicator and evacuator  |   |
|---|---|
| Water separator   | • |
| Multi-function video compatible colour monitor<br>with Equipment Management and Monitoring<br>System (EMMS) and efficiency guidance |   |
| KOMTRAX <sup>™</sup> – Komatsu wireless monitoring<br>system (3G)   |   |
| Komatsu CARE™ – complimentary maintenance program for customers   |   |
| Tool kit  | • |

#### CABIN

LIGHTING SYSTEM

Working lights, 3 cab roof front, 2 cab roof rear

•

| Air suspension seat: fabric, reclining, heated, high backrest | • |
|---|---|
| Seat belt with visible alert                                  | • |
| High mount footrest   | • |
| Air conditioner   | • |
| Radio   | • |
| Auxiliary input (MP3 jack)                                    | ٠ |
| $2 \times 12$ Volt power supply (120 W)                       | • |
| 1 × 24 Volt power supply                                      | • |
| Viscous cab mounts  | • |
| Rear-view mirror (inside cab)                                 | ٠ |
| Wiper front window  | • |
| Wiper rear window   | ٠ |
| Wipers doors  | • |
| Heated rear window  | ٠ |
| Cup holder  | ٠ |
| Lunch box holder  | ٠ |

#### SAFETY EQUIPMENT

| Steel cab, meets ISO 3471 and SAE J1040, APR88<br>ROPS standards, as well as ISO 3449 FOPS<br>standards | • |
|---|---|
| Horn  | ٠ |
| Locks, filter caps and covers   | ٠ |
| Back-up alarm   | • |
| Rear view camera system   | ٠ |
| Fire extinguisher   | 0 |
|   |   |

#### ATTACHMENTS

| Front pull hook                      | • |
|--------------------------------------|---|
| Hitch (not with ripper)              | • |
| Multishank parallelogram ripper (EX) | 0 |
| Rigid drawbar                        | 0 |

#### DOZER EQUIPMENT

| 3,4 m <sup>3</sup> PAT blade (EX)          | • |
|--|---|
| 3,8 m <sup>3</sup> PAT blade (PX)          | • |
| 3,8 m <sup>3</sup> PAT blade foldable (PX) | 0 |

Further equipment on request

standard equipment
optional equipment

KOMATSU

#### Komatsu Europe

#### International N.V.

Mechelsesteenweg 586 B-1800 VILVOORDE (BELGIUM) Tel. +32-2-255 24 11 Fax +32-2-252 19 81 www.komatsu.eu

## Your Komatsu partner:

#### EENSS20180 04/2016

#### **KOMAT'SU** is a trademark of Komatsu Ltd. Japan.

Printed in Europe – This specification sheet may contain attachments and optional equipment that are not available in your area. Please consult your local Komatsu distributor for those items you may require. Materials and specifications are subject to change without notice. AdBlue® is a registered trademark of Verband der Automobilindustrie e.V.